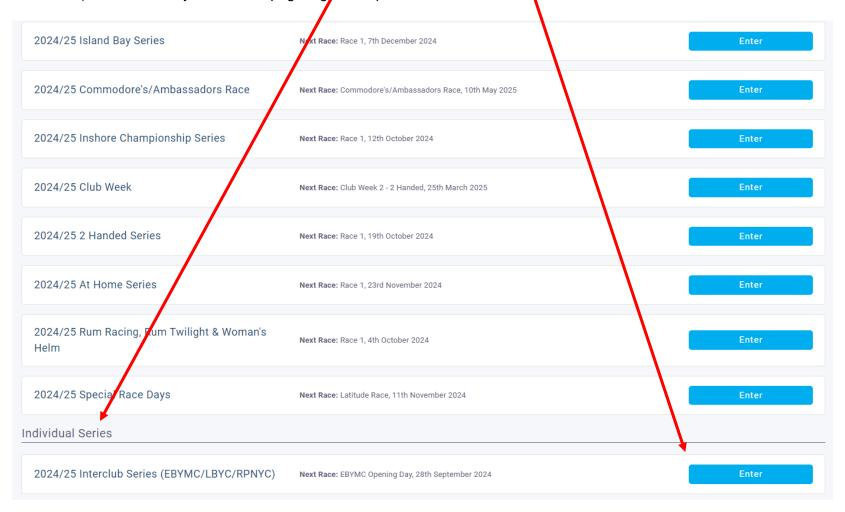
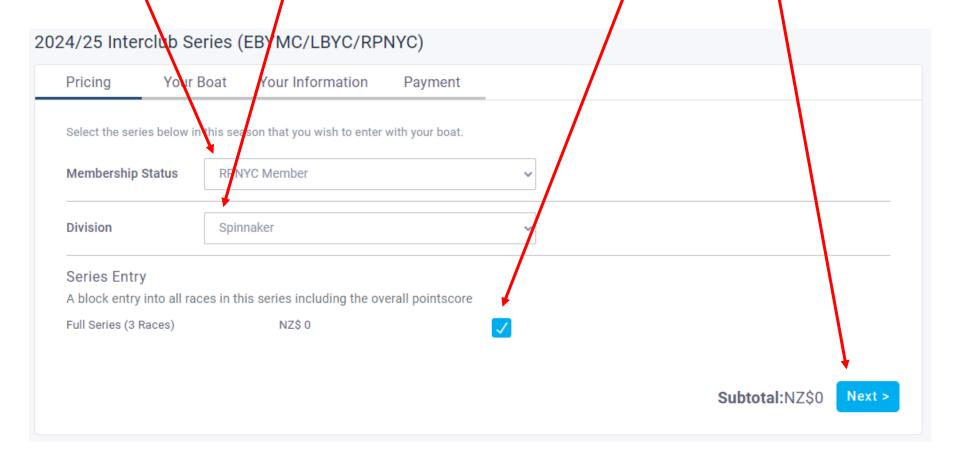
How to enter for the 2024/25 Interclub Series (EBYMC / LBYC/ RPNYC)

- 1. Navigate to the 'Enter Racing' section on the RPNYC homepage. This will take you to the SailSys RPNYC race entry page go to step 2.
- 2. From the SailSys RPNYC page, scroll down to the 'Individual Series' section then click 'Enter' for the 2024/25 Interclub Series (EBYMC / LBYC/RPNYC). This will take you to a new page go to step 3.

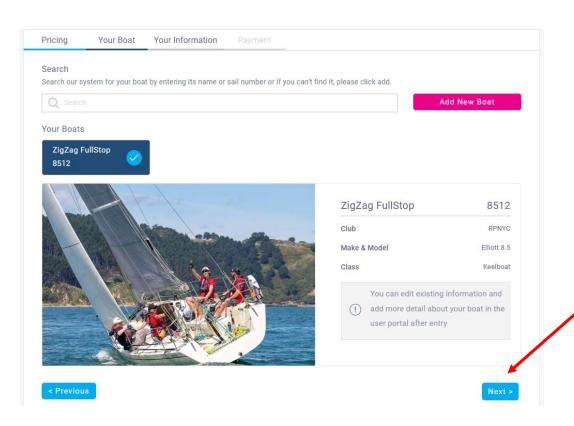


3. Select your 'Membership Status', the 'Division' you would like to enter your boat with, tick 'Full Series (3 races)' and click 'Next'

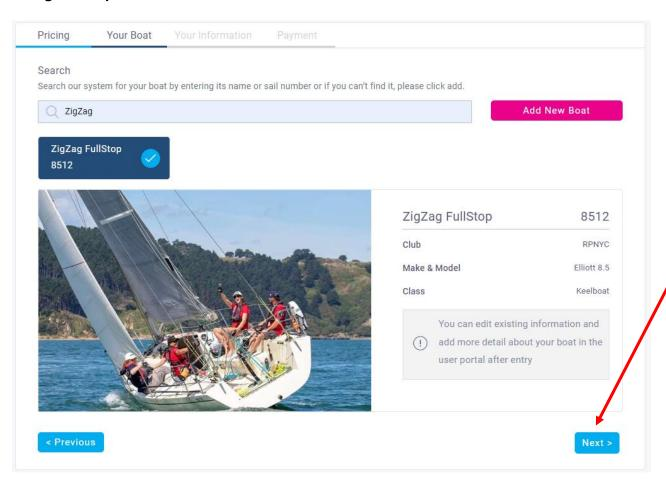


4. IF:

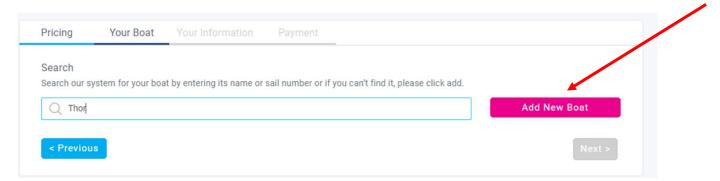
4.1. you are already a registered user and your boat is registered, and you are logged in, then 'Your Boat' section will show your boat information – click 'Next' then go to step 6.



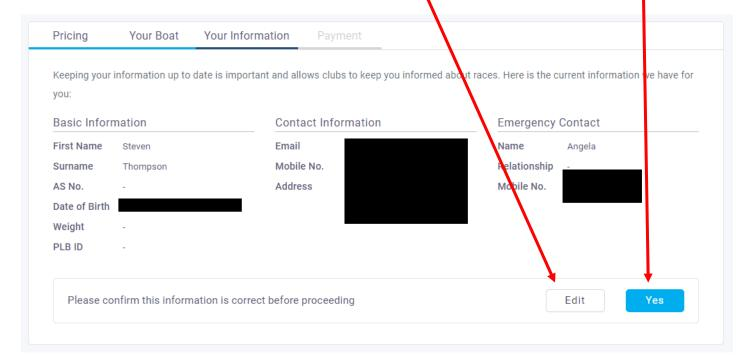
4.2. you are **already a registered user and your boat is registered, but not logged in**, search for your boat in the system, select this and click 'Next' then **go to step 6**.



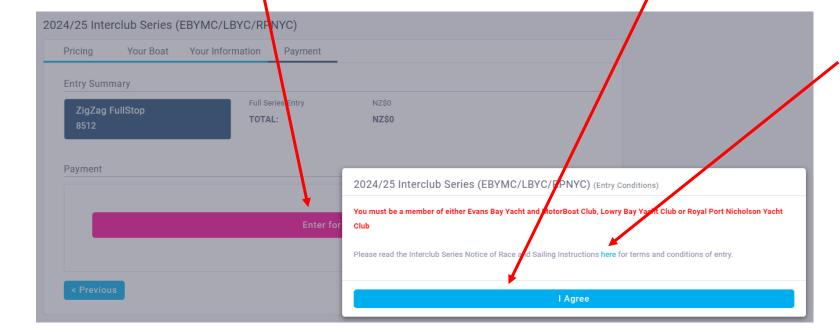
4.3. you are **not** a **registered user** and **your boat** is **not registered**, enter the name of your boat in the search bar, click 'Add New Boat' – this will take you to the Login / Register page. Complete the registration process by completing the required details in the 'Your Boat' and 'Your Information' sections then **go** to **step 7**.



5. Check 'Your Information' to ensure your details are correct – click 'Edit' to update your information, or 'Next' if they are correct.



6. In the payment section, click 'Enter for free'. A new window with the entry conditions will pop up – click 'I Agree' to process the entry. You will receive confirmation of entry by email.



NOTE: The link provided will open a new window and redirect you to the sailing documents page in the RPNYC website.